

# Composite Doors









# About Window Supply Company

Window Supply Company is a leading UK manufacturer of composite doors with a reputation founded on providing the highest quality composite doors.

Composite doors have been designed and developed specifically for the UK market, with a wide range of door designs appealing to both the commercial and retail sector.

Through a carefully selected mix of innovative products from leading brands such as Doorco, Era, Ultion and Kubu, doors offer the highest levels of safety and security.

With Window Supply Company, the emphasis is firmly on choice. With a huge range of door styles, glazing designs, colours, and hardware options to choose from, there is a door style to suit every property type.





Monza II

Augusta

Page 43

Monza II

**Augusta Long** 


Page 44


Monza II

**Augusta Solid** 

Page 44







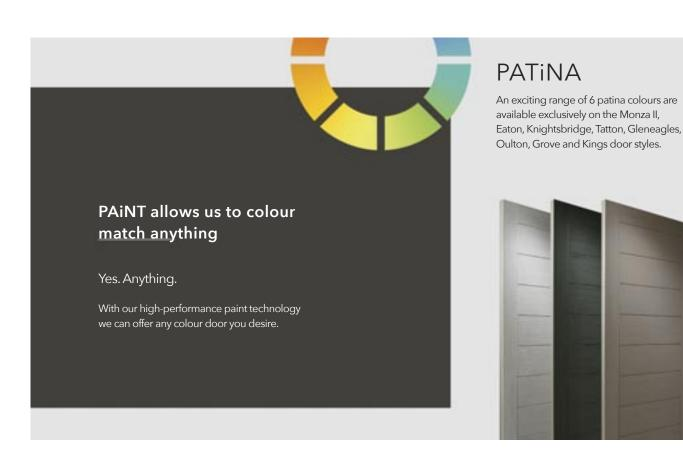





#### **Premium Colours**

Our range of 38 premium colours finished in a Semi-Matt, Satin or Semi-Gloss sheen dependent upon colour.








Door colours shown in this brochure should be used for guidance only. We have made every effort to match the colour and stain you see in the brochure so it's as close as possible to our paint when applied to the doors. Due to the nature of the product it is applied to, there is sometimes a difference between them which we cannot avoid. The colour, intensity and sheen level may differ from the paper print version and we do not accept any liability for this for whatever reason. To ensure that you are getting the right colour on your door, ask for your DoorCo\* colour swatch today.

### **QR** Coded **Composite Doors**

Doors are fitted with a unique QR code label providing instant access to all door information. Simply scan the QR code to access product information.




- **Full product access** View full profile, hardware and
  - glass specifications. information.
- **Cost effective** Simple to use Simply scan the QR code using a Eliminates costly call out mobile phone to access real time charges for replacement parts.
- **Full traceability** Trace installer and manufacturer information.
- **Aftercare support** Download care & maintenance guides to keep your new composite door looking great.

# **Composite Sidepanel Options**

For homes with larger openings, we offer a range of panelled and flush sidelight options to complement your door. This option is available with full, matching decorative glass. Size restrictions apply.





#### **Eaton**

Our newest door style is a perfect traditional design with brand-new grain detailing, available as Eaton, Knightsbridge and Tatton.

NEW



Door Style: Clotted Cream

Door Colour: **Edge** 



Door Colour: **Bolero** 

Door Glass: Regency



Door Colour: **Blue** 

Door Glass: Glacier



Door Colour: Nimbus

Door Glass: Satin



Door Colour: Black

Door Glass: **Titanium** 



Door Colour: **Mulberry** 

Door Glass: 4 Bevel Square





Trending Colours









I GRAINED TRADITIONAL DOORS

## Knightsbridge



NEW



Door Colour: Military Grey

Door Glass: Allure



Door Colour: Black Door Glass: **Tate** 



Door Colour: Cotswold

Door Glass: **Regency** 



Door Colour: Silver Grey

Tatton 4Grid

Door Glass: Optimal



#### Door Colour: Red





Door Colour: **Agate Grey** 

Door Glass: **Optimal** 















### **Carnoustie**

Our most popular composite door option.



Door Colour: Slate

Door Glass: **Turin** 



Door Colour: **Twilight** 

Door Glass: **Trio Diamond** 



ss: iurin

Door Colour: **Stormy Seas** 

Door Glass: Matrix



Door Colour: Red

Door Glass: **Oasis** 



Door Colour: Chartwell Green

Door Glass: Milan




Door Colour: White

Door Glass: **Edge** 



Trending Colours









#### **Troon**

The traditional six-panel door can be enhanced with either two or four small glazing details.



Door Colour: Black

Door Glass: **Titanium** 



Door Colour: **Blue** 

Door Glass: **Edge** 



Door Colour: Cotswold

Door Glass: Cameo



Door Colour: Slate

Door Glass: Regency



Door Colour: **Red** 

Door Glass: **Trio Diamond** 



Door Colour: White

Door Glass: Mllan



Trending Colours









### Muirfield

This traditional timeless classic adds elegance to any property whether teamed with decorative glass or as a solid door option.



Door Colour: Slate

Door Glass: **Titanium** 



Door Colour: Blue

Door Glass: **Duo Diamond** 



Door Colour: **Golden Oak** 

Door Glass: Cameo



Door Colour: Chartwell Green

Door Glass: Regency



Door Colour: Anthracite Grey

Door Glass: **Olympic** 



Door Style: Muirfield Solid

Door Colour: **Red** 

Solid option



Trending Colours









# Lytham

With its large glazed area, the Lytham lets light flood through.



Door Colour: **Shadow** 

Door Glass: Crystal



Door Colour: **Dusky Pink** 

Door Glass: **Edge** 



Door Colour: **Mushroom** 

Door Glass: **Tate** 



Door Colour: **Blue** 

Door Glass: Optimal

Lytham 4Grid



Door Colour: **Agate Grey** 

Door Glass: **Titanium** 



Door Colour: Clay

Door Glass: **Optimal** 

Lytham 9Grid













#### **Riviera**

including Portrush option

A traditional favourite with just a hint of modern, the Riviera is also available in Portrush.



Door Colour: Nimbus

Door Glass: Cameo



Door Colour: Black

Door Glass: **Tate** 



Door Glass: **Olympic** 



Door Colour: Chartwell Green

Portrush

Door Glass: Regency



Door Colour: Clotted Cream



Door Colour: Military Grey

Door Colour: French Blue

Door Glass: **Sycamore** 

Door Glass: **Edge** 





Trending Colours










# **Turnberry**

The large arched glazed area offers a beautiful option for a front door.



Door Colour: Nimbus

Door Glass: Grace



Door Colour: **Agate Grey** 



Door Colour: **Sage** 

Door Glass: Cameo



Door Colour: Slate Grey

Door Glass: **Tate** 



Door Colour: Clotted Cream

Door Glass: Satin



Door Colour: Rosewood

Door Glass: **Edge** 



Trending Colours









#### **St Andrews**

Reminiscent of the door styles of the 1930's, the St Andrews door is available as a solid door as well as a glazed option.



Door Colour: Chartwell Green

Door Glass: Majestic



Door Colour: **Clay** 

Door Glass: **Allure** 



Door Colour: **Wedgewood** 

#### Door Glass: Trio Diamond



Door Colour: Red

Door Glass: **Edge** 



Door Colour: Black

#### Door Glass: Oasis



Door Style: **St Andrews Solid** 

Door Colour: **Blue** 



Trending Colours









# **Belfry**

The Belfry has a unique 'offset etched' detailing and comes in multiple glazing styles.



Door Colour: Pale Pink

Door Glass: Glacier



Door Colour: Wedgewood Belfry3 Door Glass: **Bullion** 



Trending Colours







Belfry Cottage



Door Colour: **Agate Grey** Door Glass: **Satin** 



Door Colour: Slate

Door Glass: **Titanium** 

Door Colour: Clotted Cream

Door Glass: **Edge** 

Belfry3



# Sunningdale

The Sunningdale is available with a wide range of glass designs.



Door Colour: Victory Blue

Door Glass: Allure



Door Colour: White Door Glass: **Edge** 



Door Colour: Moonshine

Door Glass: Regency



Door Colour: Chartwell Green

Door Glass: **Trio Diamond** 



Door Colour: Clotted Cream

Door Glass: Glacier



Door Style: Farmhouse Solid
Farmhouse option

Farmhouse option





Trending Colours










# NEW

### **Oulton**

A popular style that's been given a refresh with two long panels that combine traditional styles with contemporary.



Door Colour: Nimbus

Door Glass: **Deco** 



Door Colour: Citrine

Door Glass: **Satin** 



Door Colour: **Blue** 

Door Glass: **Titanium** 



Door Colour: Red

Door Glass: Olympic



Door Colour: **Slate** 

Door Glass: **Triline** 



Door Colour: **Agate Grey** 

Door Glass: **Glacier** 



Trending Colours









## **Gleneagles**

The popular Gleneagles style features a large, glazed area as an alternative to the traditional half glazed door. Available in a 4Grid option.



Door Colour: Anthracite Grey

Door Glass: **Majestic** 



Door Colour: White

Door Glass: **Trio Diamond** 



Door Colour: Silver Grey

Door Glass: Cameo



Door Colour: Green

Door Glass: **Tate** 



Door Colour: **Blue** 

Door Glass: **Triline** 



Door Colour: **Agate Grey** 

Door Glass: **Optimal** 

4Grid option













# Kings



NEW



Door Colour: **Twilight** 

Door Glass: Nordic



Door Colour: **Clotted Cream**Door Glass: **Satin** 



Door Colour: White

Door Glass: Oasis



Door Colour: **Moonshine**Door Glass: **Allure** 



Door Colour: **Nimbus** 

Door Glass: Regency



Door Colour: **Agate Grey** 

Door Glass: **Edge** 
















# Chantilly

The facing curves of the glazing detail make a truly modern statement in the Chantilly door.



Door Colour: **Agate Grey** 

Door Glass: Oasis



Door Colour: **Shadow**Door Glass: **Regency** 



Door Colour: **Sage** 



Door Colour: **Nimbus**Door Glass: **Allure** 



Door Colour: **Twilight** 

Door Glass: **Tate** 



Door Colour: **Sandstone**Door Glass: **Glacier**Farmhouse













## **Seminole**

The Seminole is a very popular contemporary door design with an abundance of glazing options and positions.



Door Colour: White

Door Glass: Olympic




Door Colour: Sage



Trending Colours











Door Colour: **Chartwell Green** 



Door Colour: Anthracite Grey Farmhouse Door Glass: Crescent



Door Colour: Putty

Door Glass: **Duo Diamond** 



Door Colour: Clotted Cream Farmhouse

Door Glass: Bullion





# Vilamoura

The inline slim glazing details on the Vilamoura door is inspired by the European door look.



Door Colour: Anthracite Grey

Door Glass: **Tate** 



Door Colour: **Shadow** 

Door Glass: **Majestic** 



Door Colour: Chartwell Green

Door Glass: Nordic



Door Colour: Slate

Door Glass: Cameo



Door Colour: **Bolero** 



Door Colour: French Blue

Door Glass: **Edge** 

Farmhouse



Trending Colours










# Augusta

With its simple, slim glazed panel and parallel pull handle, the Augusta has a clean modern style. Also available full length in the Augusta Long.



Door Colour: Victory Blue

Door Glass: Majestic



Door Colour: White Door Glass: **Tate** 





Door Colour: **Black** 

Door Colour: Slate Augusta Long Door Glass: Vortex



Door Colour: **Sage** 

Door Glass: **Glacier** 



Door Colour: Nimbus Augusta Long Door Glass: **Matrix** 



Trending Colours









# Monza II Augusta

With its contemporary linear etched detailing, the Monza II is a stunning door available glazed, full glazed or as a solid door option.



Door Colour: Wedgewood

Door Glass: **Deco** 



Door Colour: Clay

Monza II
Augusta
Long



Door Colour: Alaskan Birch

Door Glass: **Olympic** 



Door Colour: **Anthracite Grey**Augusta
Long



Door Colour: Victory Blue

Door Glass: Majestic



Door Style: Monza II Solid

Monza II Augusta Long















### Decorative Glass Availability


Our multitude of decorative glass designs and options, paired with a wide range of door styles enables you to personalise your door effortlessly.

	Eaton	Eaton 4 Grid	Carnoustie / Knightsbridge	Troon	Muirfield	Riviera	Portrush	Lytham / Tatton	Lytham / Tatton 4Grid & 9Grid	Turnberry	St Andrews	Belfry 1 & 3	Sunningdale	Oulton	Gleneagles	Kings	Grove	Chantilly	Vilamoura	Seminole 3 & 4	Augusta	Augusta Long	Monza II Augusta	Monza II Augusta Long
Allure				•	•	•	•	•			•		•			•	•	•	•	•				•
Bevel Square		•																						
Bullion																								
Cameo			•	•	•	•	•	•		•	•	-	•		•	•		•	•	•				
Crescent																								
Crystal			•		•	•	-	-					•					•		•				
Deco																								
Duo Diamond			•		•	•	•			•			•			•	•	•	•	•		•		-
Edge						•		-									-	•						
Glacier	•		•		•	•	•	•		•	•	-	•	•	•	•	•	•	•		•	•	-	
Grace			-			•												•				•		
Majestic			•					•		•	•			•	•				•		•		-	•
Matrix			•																			•		-
Milan			•	•	•	•	•						•			•		•	•	•				
Mozaic																								
Nordic			•		•			-								•	•		•	•		•		-
Oasis						•																		
Olympic			•	•		•		•						•		•				•	•	•	-	-
Optimal									•															
Paris			•				•	•		•														
Regency						•	•															•		
Sycamore			•			•	•																	
Tate						•	•	•		•							•					•		
Titanium	•		•	•	•			•			•	•	•	•	•	•			•	•	•	•	•	
Triline			•			•	•							•				•				•	•	
Trio Diamond			•	•	•	•	-	-			•		•		•	•	-	-		•		•		•
Turin																								
Vortex																						•		

<sup>\*</sup>Lytham & Tatton 4/9 Grid available in Satin only.

### **Clear or Obscure Glass Options**

The majority of our door styles are also available in a standard range of carefully selected laminated patterned glass options.













Satin Stippolyte



Cameo

### **Decorative Glass Options** GLAZING




Decorative Glass transforms doors and makes a personal statement. We offer a range of styles to suit all budgets and tastes from contemporary styling to traditional choices. All our decorative glass is manufactured to the highest possible standards.



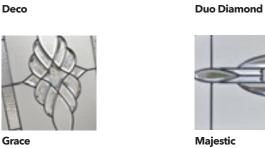
Crescent







**Bullion** 







Glacier






























### **Locking Systems**

#### **Lever Operated Lock**



High performance multi-point locking system with triple hooks and twin rollers for optimum security.

Bi-directional hooks secure the door to the frame whilst twin rollers ensure maximum weather sealing.

#### **Auto Slam Lock works with Kubu®**



The Slam Shut multi point lock latches automatically engage when the door is closed. Available in a Contemporary version with a centrally located gearbox, and a **Heritage** version with an elevated gearbox.

The slam shut lock has been specifically designed to work with Kubu, providing the user with information on whether the door is closed, locked and under attack.

### **Pull Bar Handles**

Inline pull bar handle.

Stainless Steel.

Available in sizes:

Black.

800mm.

1200mm.

1800mm.

Offset pull bar handle.

Stainless Steel.

Available in sizes:

800mm.

1200mm.

1800mm.

Bow handle.

Stainless Steel.

Available in sizes:

585mm.

960mm.



### **Kubu Smart as Standard**

Composite doors are Smart as Standard. Kubu is a smart sensor that monitors door locks in real time, providing information on whether doors are closed, locked and under attack. To use this feature, sensors can be purchased at point of order, alternatively homeowners can purchase direct from Kubu.

www.getkubu.com



- Simple to use
  Kubu works on any door, any
  window and any handle.
- 2 Completely concealed
  Sensors fit seamlessly into doors;
  you won't know they are there.
- 3 Smart Home integrated
  Kubu works with most smart-tech
  brands. Activate notifications
  with the turn of a key, or by
  opening a window.

- 4 Cost effective
  Works as a cost-effective full
  house security system.
- **Guarantee**Backed up by a 10-year mechanical guarantee.

# **ULTION**

#### **Meet Ultion - Smarter locking for UK Homes**

The Ultion 3 star cylinder is the strongest and most secure lock in the UK market. Designed to withstand every type of attack the Ultion cylinder is approved by everyone.

If a burglar snaps
Ultion and breaks in

£5000
GUARANTEE



Few locks survive the test designed with the Master Locksmith Association and carried out by locksmiths.

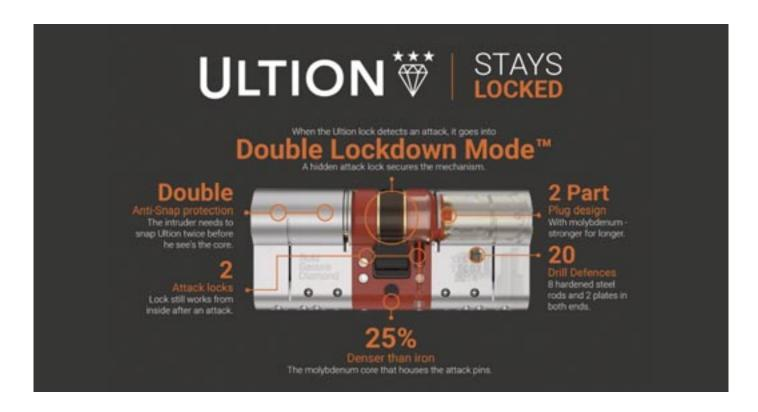


#### Secured by Design

The official UK Police flagship initiative combining the principles of 'designing out crime' with physical security.



Kitemark is the standard of excellence recognised around the world. Ultion is accredited with the highest 3 star rating.



#### **Ultion Stays Locked**

The office for national statistics has found that 73% of home burglaries take place through a door. The Ultion 3 star cylinder puts your home out of the reach of intruders, so much so that it comes with a £5000 direct to homeowner guarantee. Designed to combat against all known methods of attack, any attempt of forced entry will see the Ultion go into 'Lockdown Mode' where a protected lock activates directly into the central cam.

- ORiGINAL composite doors feature the Ultion 3 star cylinder as standard.
- Ultion comes with a £5000 guarantee if an intruder burgles your home by snapping Ultion.

Scan to view Ultion video





#### **Lever Lever Handle**



#### **Lever Pad Handle**



#### Letterplate



#### Urn Knocker without spyhole



#### Urn Knocker with spyhole



#### **Numerals**





Black

Chrome



Gold



White

Satin Nickel





Anthracite Grey

Rose Gold

#### **Knockers without spyhole**















Black

Chrome

Gold

White

Satin Nickel

Anthracite Grey

Rose Gold

#### Knockers with spyhole







Chrome



Gold



White



Satin Nickel



Anthracite Grey



Rose Gold

#### **Escutcheons**



Black



Chrome



Gold



White



Satin Nickel



Anthracite Grey



Rose Gold

#### Cylinder pulls



Black













Rose Gold

### **Architectural Range from Fab & Fix**

10 YEAR GUARANTEE

A sleek contemporary hardware range.

Ideal for adding sophisticated style and standing out from the crowd.



#### **Handles**



Graphite



Bronze



Chrome



Gold

#### Letterplates



Graphite



Bronze



Chrome



Gold

#### **Knockers**



Graphite



Bronze



Chrome



Gold

### **Care and Maintenance**

Your new door should keep safe and secure for years to come however with all products and especially those that are exposed to the elements we recommend that you carry out a care and maintenance routine.



- > Door frames should be washed with warm soapy water; however stubborn stains can be removed using specialist PVC-u cleaners and by following the manufacturers' guidelines.
- > The door leaf should only be cleaned using warm water or non-aggressive composite door wipes.

  No solvent-based product or abrasives should be used as these will damage the surface of the skin.
- > External glass should be cleaned with warm soapy water and cleaned with a proprietary glass cleaner.
- > Hardware can be cleaned with a mild detergent and wiped clean. No harsh chemicals or abrasives should be used.
- > Maintenance of the door may be required to maintain any guarantees from the installer. Hinges should be lubricated with engineering oil. Cylinders can be lubricated with Teflon-based products only, as other oils may cause degradation. If necessary, a small amount of lubricant can be applied to the moving parts such as letterplates, handles and knockers.

### **Window Supply Company**

#### **Our Branches**

#### Aberdeen

Unit 5, Ocean Trade Centre, Minto Avenue, Altens Industrial Estate, Aberdeen AB12 3JZ Tel: 01224 915 111

#### Bellshill

Block 23, Unit 5, Motherwell Park, Belgrave Street, Bellshill ML4 3NP Tel: 01698 755 557

#### Dundee

16 New Craigie Retail Park, Mid Craigie Road, Kingsway East, Dundee DD4 7FF Tel: 01382 472 277

#### **Edinburgh**

Units 1 & 2, Dryden Vale, Bilston Glen Industrial Estate, Loanhead EH20 9HN Tel: 0131 370 3709

#### **Inverness**

22 Walker Place, Longman Industrial Estate, Inverness IV1 1TY Tel: 01463 211 220

#### Kilmarnock

Block 9, Units 1-2, Glenfield Place, Glencairn Industrial Estate, Kilmarnock KA1 4AZ Tel: 01563 593 200

#### Livingston

17 Napier Square, Houstoun Industrial Estate, Tel: 01506 310 111

#### Whitburn

7 Murraysgate Industrial Estate, Whitburn, West Lothian EH47 0LE Tel: 01501 643 100

#### Lincoln

Unit C2 Bishops Trade Park, Ironestone Close, Lincoln LN2 4ZS Tel: 01522 30 40 70

#### **Manchester**

Unit 4 Oakhill Trading Estate, Devonshire Road, Walkden, Manchester M28 3PT Tel: 0161 507 3250

#### **Sheffield**

Unit 18, Holbrook Enterprise Park, Enterprise Way, Sheffield S20 3GL Tel: 0114 308 0525

